HEALTHCARE

2025 CX IMPERATIVES

Industry Insights for the Experience Economy



a dentsu company

Successful brands recognize that it's no longer a matter of knowing everything about your customers — it's about knowing the right things, including their preferences and expectations for interacting with your company.

Last year, we reported on what consumers want and how brands rise to the occasion to deliver. Now, we've compiled those insights through an industry lens.

This report addresses the unique challenges and opportunities healthcare companies face with datadriven strategies to enhance customer engagement, personalization, and loyalty. See how you stack up against your industry peers and learn how to stay ahead of evolving customer expectations for long-term business growth.







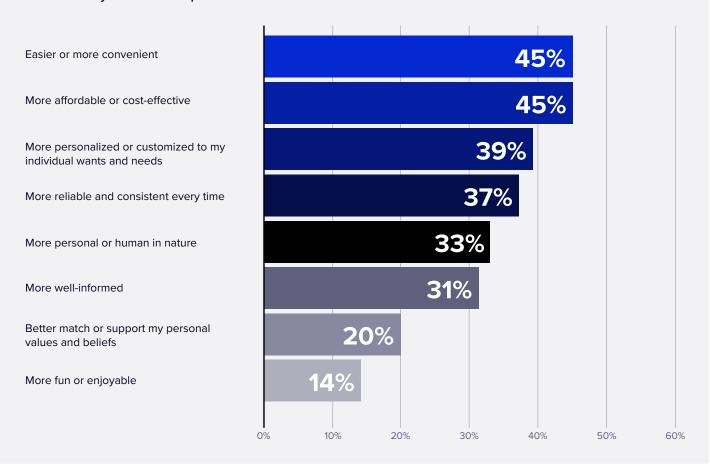
CONSUMER SURVEY

Healthcare consumers want convenience, cost effectiveness, and customization from their future brand experiences.

Consistency also ranked highly among areas of improvement, with 37% of respondents choosing this option.

Q: In what ways would you like to see healthcare companies improve your overall customer experience in the future?

A: Make my customer experience...



PROFESSIONAL SURVEY

Q: How well do you think each of the following statements describes your organization?

A: % strongly agree

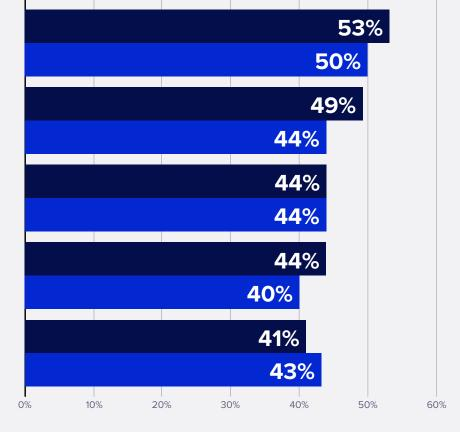
Our organization has a customerfirst culture in which all functions and departments are committed to delivering a great customer experience

We are widely recognized in our industry/ among our peers as an organization that provides a superior customer experience

Customer centricity lies at the core of our company strategy

Our marketing technology is very well integrated

We have a reputation for applying new innovations and technologies to our customer experience



Healthcare

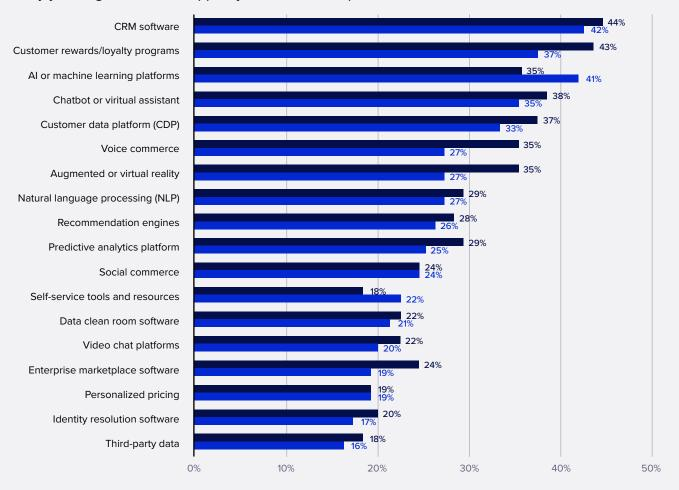
All industries

Healthcare respondents report higher than average customer-first cultures, superior customer experiences (CX), and martech integration.

Healthcare is even with the average across industries for customer centricity, and lower than average for applying new innovations and technologies to CX.

PROFESSIONAL SURVEY

Q: Which of the following technologies and approaches is currently used by your organization to support your customer experience?



Healthcare

Healthcare is ahead of other industries in its adoption of most CX tech.

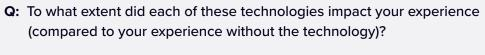
It falls behind in its adoption of artificial intelligence (AI) and machine learning (ML) platforms (6 points behind average) and self-service tools and resources (4 points behind average). While AI underpins much of the technology healthcare companies have adopted at higher rates, such as chatbots and NLP platforms, they are less inclined to develop proprietary AI solutions.

A higher rate of adoption of self-service tools or resources could help address consumers' need for ease and convenience.

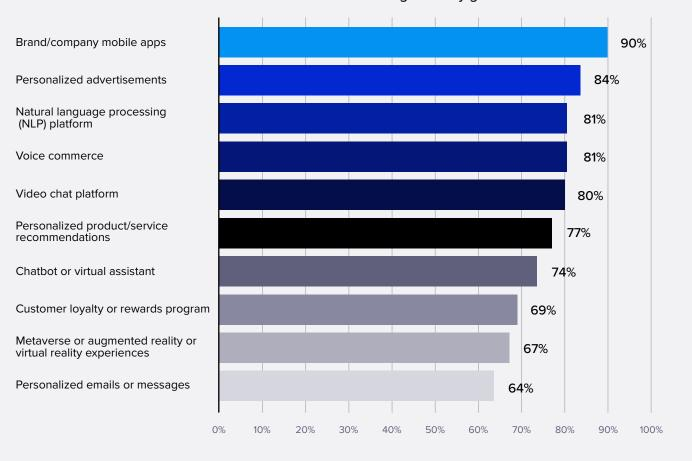
CONSUMER SURVEY

Healthcare consumers who interacted with various forms of CX technology reported positive impact on their overall experiences.

Well over half of respondents (64%) reported a positive impact from the least-popular tech: personalized emails and messages. The top-performing tech included a mix of the widely adopted (i.e., brand app and personalized advertisements) and newer innovations (i.e., NLP platforms, voice commerce, and video chat platforms).

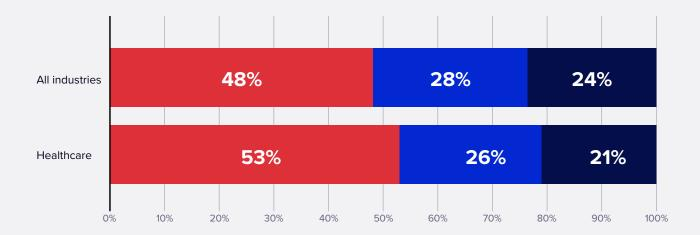


A: % of customers who believe their CX has somewhat or significantly got better



CONSUMER SURVEY

Q: Thinking about all the times you've engaged with, purchased from and/or donated to [brand], which one of the following pairs of statements do you agree with more?



When I interact with organization I generally trust how that company is collecting and using my personal/customer data.

Neutral/Agree equally with both – Trust/Skeptical

When I interact with organization, I am generally skeptical about how the company is collecting and using my personal/consumer data.

Consumers are more trusting of how healthcare brands use their personal data compared to those in other industries.

Over half of respondents trusted how healthcare organizations collect and use their personal data. This is five points higher than the average across all industries. Twenty-six percent of healthcare consumers felt neutral about the collection and use of their data, and 21% felt skeptical.

Healthcare consumers' top concerns with brands' use of Al-powered technology involve surveillance, security, and accuracy.

Surveillance and security were top concerns among respondents across all industries. Privacy and data security are of specific importance in healthcare, and providers must balance security requirements with the need for innovation if they are to maintain consumer trust.

If the value exchange is not evident to the consumer in the form of ease, personalization, cost, or any of the other aforementioned areas of improvement, brands run the risk of alienating their audiences with the risks inherent to Al.

Q: If you found yourself interacting with Al-powered technologies when engaging with healthcare companies, how concerned would you be about each of the following (if at all)?

A: % of customers who are very concerned or extremely concerned

Whether the tech could be hijacked to cause harm to you or others

Whether your data/privacy is being protected

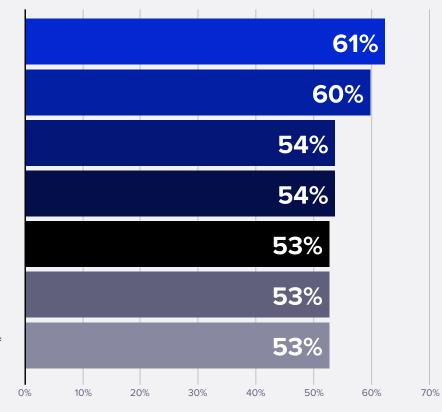
Whether the tech could provide you with the right output or answer

Whether the tech could correctly understand what you want it to do

Whether you could get support from a human if the tech wasn't working

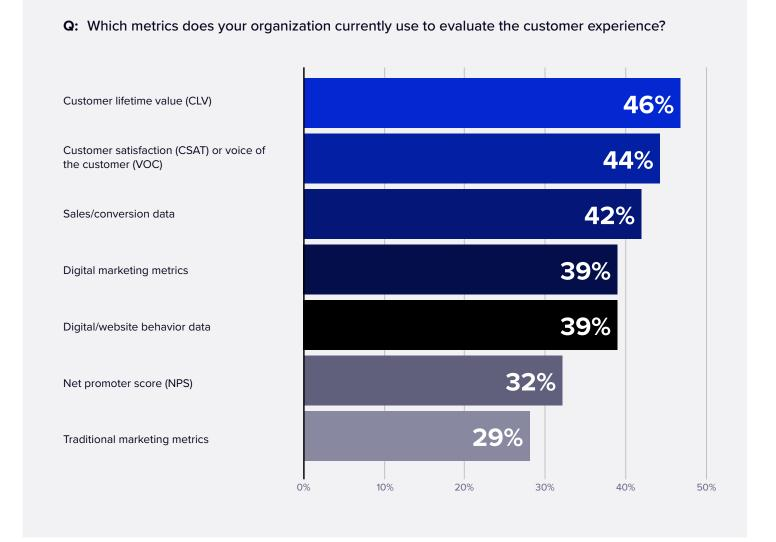
Whether the tech was recording you

Whether the tech could put humans out of work



Healthcare respondents are evaluating the efficacy of their customer experience programs by long-term and customer-centric metrics.

In our <u>business leaders' study</u>, we found that leading CX organizations were more likely to look at customer satisfaction and the actions they take as a result to evaluate their CX efforts. This is good news for healthcare organizations, as respondents reported using CLV, CSAT, VOC, and sales/conversion data most often to track performance.



Key considerations

Healthcare consumers want a high degree of personalization and ease when it comes to their brand experiences.

They also want more affordability. It's brands' jobs to move beyond fragmented point solutions and connect technologies to improve operational efficiency and overall patient care. Breaking down silos to consolidate data and connect systems not only boosts operational efficiency but also enables personalized care at every touchpoint.

For example, integrating electronic health records (EHR) with patient scheduling and communication platforms creates a holistic view of patient interactions. This synergy not only enhances personalized follow-ups and proactive care but also transforms routine tasks such as scheduling appointments and paying bills into a hassle-free experience.

Healthcare is generally ahead of other industries in laying the foundation for superior CX.

Respondents reported higher than average customer-first cultures, customer experiences, and degrees of martech integration. Innovation and application of new technologies - areas where healthcare respondents fell behind other industries - are easier risks to take with strong foundational elements in place. Healthcare organizations may experiment with new technologies or strategies in controlled environments to determine which are fits for their audiences.

Healthcare is ahead of most other industries in its adoption of CX tech but still has room to improve.

Notably, the adoption rate of no single technology surveyed in our study surpassed 50%. You'll notice that healthcare consumers who interacted with various forms of CX tech reported overwhelmingly positive experiences; all these technologies, when implemented correctly, can bring the ease and personalization consumers crave. These technologies also benefit greatly from a solid data strategy, which CRM platforms, CDPs, identity resolution platforms, data clean rooms, and third-party data sources can help support.

Healthcare consumers trust brands with their data at higher rates than consumers in other industries.

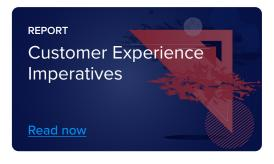
However, they still fear surveillance and security risks inherent to Al-driven technology. Healthcare brands must heed these concerns and treat consumers' personal data with utmost care. Trust in brands' handling of personal data, especially as it relates to private matters such as health, is tenuous, and therefore can be lost with a single bad experience. Embracing ethical Al governance is imperative to safeguard your brand and the consumer against inadvertent biases or risks that may come with the introduction of new Al-driven tech.

Leading healthcare brands gauge the success of their CX programs through long-term customercentric metrics.

If performance metrics are any indication, healthcare companies are "walking the walk" when they report having customer-first cultures. Respondents of our survey measured the impact of their CX by looking at customer-focused metrics, such as CLV, CSAT, VOC, and conversion data, rather than moment-in-time data such as website activity. This practice was consistent among the "CX Leaders" segment in our business leaders' study, a group with sophisticated CX processes, a higher rate of tech investment, and in turn, higher revenue growth than other segments.

For further reading

¬M









Methodology

Primary research comprised online surveys of N=820 CX professionals with decision-making influence on customer experience at their organizations and N=2,100 consumers who had a qualifying consumer interaction with one or more brand categories in the past 3 months. Surveys were administered in six languages to professionals and consumers based in 18 countries across North America, Europe, and the Asia Pacific region. Survey fieldwork conducted October-November 2023.

Representation of categories by CX professionals: 18% retail & CPG; 17% tech & telecom; 16% financial services & insurance; 15% automotive and manufacturing; 12% healthcare; 9% media and entertainment; 9% nonprofit; and 9% travel.

Representation of categories by consumers: 73% retailer; 64% restaurant or food service; 60% healthcare provider; 55% financial services; 48% packaged goods; 44% clothing or textile; 44% technology or telecoms; 43% travel or transportation; 43% hospitality; 34% insurance provider; 33% entertainment; 33% electronics or technology; 31% household goods; 31% media brand; 26% nonprofit organization; 21% vehicle manufacturer; 21% software company; 15% outdoor equipment.

Follow us in O

√M

dentsu carat dentsu creative dentsu $oldsymbol{\mathcal{X}}$ iprospect merkle tag.